PALO VERDE COMMUNITY COLLEGE NEEDLES CENTER (CLAYPOOL BUILDING) MEZZANINE PROJECT

BID NO. 2020-01

ADDENDUM NO. 1 October 23, 2020

The following information is hereby made a part of the Palo Verde Community College Needles Center (Claypool Building) Mezzanine Project, Bid No. 2020-01 and so included as Addendum No. 1.

NOTICE TO BIDDERS

It is intended that all work affected by the following provisions shall conform to the original Plans and Specifications. Delete or modify each of the following items wherever appearing on the Drawings and/or Specifications. Acknowledge receipt of this Addendum in the space provided on the Bid Form and Proposal. Failure to do so may subject bidder to disqualification.

This addendum consists of:

- 1. Changes to Bid Documents
- 2. RFI Questions & Responses
- 3. Plan Changes

1. Changes to Bid Documents

Notice to Bidders (Page 5), Project Details paragraph, wording has been revised as follows. From: Demolition and construction of offices for the Human Resources, Administrative Services, and Superintendent/Presidents Offices inside of the CS Building To: Construction of Nursing Lab at Needles Center mezzanine per plans and specifications. Contractor to provide dust & pollution control measures for the mezzanine area to include at a minimum plastic sheeting, as well as additional means & methods as required to contain dust and pollutants within the construction area. The first floor will be operational during construction.

2. RFI Questions and Responses

<u>RFI 1 Question</u>: Sheet A-203 does not show a call out for the ceiling for rooms #203, 204, and 207. Please advise.

<u>RFI 1 Response</u>: Rooms 203, 204 and 207 shall receive a new suspended gyp board ceiling. See revised Reflected Ceiling Plan, Sheet A-203.

<u>RFI 2 Question</u>: Note 26 on A-201 states existing flooring to remain in the student lounge (Room 206), Nursing Lab (Room 201), and Flex Space (Room 205). The existing flooring is bare concrete. We noticed there is a carpet line item on the engineers estimate and there is carpet tile in the spec book, we clearly see the area at the elevator and stair landing are raised with carpet. Please advise what material is to be used in these rooms.

<u>RFI 2 Response</u>: Note 26 on A-201 now reads "NEW CARPET TILES PER SPECS" Carpet and new vinyl base shall be provided in Rooms 201, 205 and 206. See revised Sheet A-201.

<u>RFI 3 Question</u>: Lockable Storage (Room 203), Storage (Room 207), and Lockable Storage (Room 204) do not appear for any flooring called out on the prints. Please advise what type of flooring goes in those rooms as well.

<u>RFI 3 Response</u>: Rooms 203, 207 and 204 shall receive resilient flooring with vinyl base per specifications. See revised Sheet A-201.

<u>RFI 4 Question</u>: Lockable Storage (Room 203), Storage Room (Room 207), and Lockable Storage (Room 204) have a steel plate floor. There are bolts protruding through the floor, approx. ³/₄". It is our understanding that these bolts cannot be removed. How is a floor covering being installed over these bolts?

<u>RFI 4 Response</u>: Rooms 203, 204 and 207 shall receive a 1" fluid applied concrete topping ("Commercial Topping" by Maxxon Corporation, or approved equal, see attached). Refer to revised Sheet A-201.

3. Plan Changes – All plan changes have been clouded and tagged with a Delta 1 symbol

- 1. Sheet G-004: Detail #2, Accessible Restroom Path Keynote at Men's RR has been revised from 2 to 1
- 2. Sheet A-201: Keynote #26 has been revised
- 3. Sheet A-201: Keynote #38 has been added
- 4. Sheet A-201: Keynote #39 has been added
- 5. Sheet A-201: A new built-in bench has been added to Room 206 Student Lounge
- 6. Sheet A-201: A new note has been added to patch the hole in the concrete floor
- 7. Sheet A-201: Note added to provide dust & pollution control during construction
- 8. Sheet A-203: Keynote #12 has been added and ceilings in Rooms 203, 204 & 207 are now indicated to have new suspended gyp board ceiling
- 9. Sheet A-802: Detail #10 has been added
- 10. Sheet A-802: Details #11 has been added
- 11. Sheet S1.0: New furring wall has been added to Rooms 203, 204 & 207

NOTICE TO BIDDERS

Notice is hereby given that the governing board ("Board") of the Palo Verde Community College District ("District" or "Owner") will receive sealed bids for the following project:

2020-01 NEEDLES MEZZANINE PROJECT

Submittal of Bids. Sealed Bids must be received by **4:00 p.m. October 30, 2020**, (California time), at the Administrative Services Office, located at 1 College Drive, Blythe, California, at or after which time the bids will be opened and publicly read aloud. The precise time will be established by the clock located in the Administrative Services Office. Any claim by a Bidder of error in its bid must be made in compliance with section 5100 et seq. of the Public Contract Code. It is the Bidder's responsibility to ensure timely delivery to the specified location. Any bid that is submitted after this time shall be non-responsive and returned to the Bidder.

Project Details. The Project consists of, but is not limited to, the following: Construction of Nursing Lab at Needles Center mezzanine per plans and specifications. Contractor to provide dust & pollution control measures for the mezzanine area to include at a minimum plastic sheeting, as well as additional means & methods as required to contain dust and pollutants within the construction area. The first floor will be operational during construction.

Site Visit. A <u>mandatory pre-bid conference and site visit</u> will be held on **October 14, 2020 at 1:00 p.m.** sharp, meeting at the Needles campus, 725 W Broadway, Needles, California 92363. The site visit is expected to take approximately 1 hour(s). Failure to attend will render a Bidder ineligible.

Contractor's License Classification. The Bidder is required to possess the following State of California Contractor License: "B". The Bidder's license(s) must remain active and in good standing throughout the term of the Contract.

CUPCCAA. Palo Verde Community College (PVCCD) has adopted the CUPCCAA (Public Code Section 22000 Et Seq.). The act is commonly referred to as the "Informal Bidding Act". In accordance with the Act, Palo Verde Community College will maintain a list of qualified contractors who will be asked to bid on any public works project less than \$200,000 pertaining to a specific area of expertise. <u>All bidders must submit a CUPCCAA Pre-Qualification Application prior to bid submittal. Failure to comply will render the bidder as non-responsive.</u>

Bid Form. All bids shall be on the form provided by the District. Each bid must conform and be responsive to all pertinent Contract Documents, including, but not limited to, the Instructions to Bidders.

Bid Bond. A bid bond by an admitted surety insurer on the form provided by the District, cash, or a cashier's check or a certified check, drawn to the order of the Palo Verde Community College District, in the amount of ten percent (10%) of the total bid price, shall accompany the Bid Form and Proposal, as a guarantee that the Bidder will, within six (6) calendar days after the date of the Notice of Award, enter into a contract with the District for the performance of the services as stipulated in the bid.

Bonds. The successful Bidder shall be required to furnish a 100 % Performance Bond and a 100% Payment Bond if it is awarded the contract for the Work. The costs associated with providing these Bonds must be included in the total amount of the bid as submitted by the Bidder.

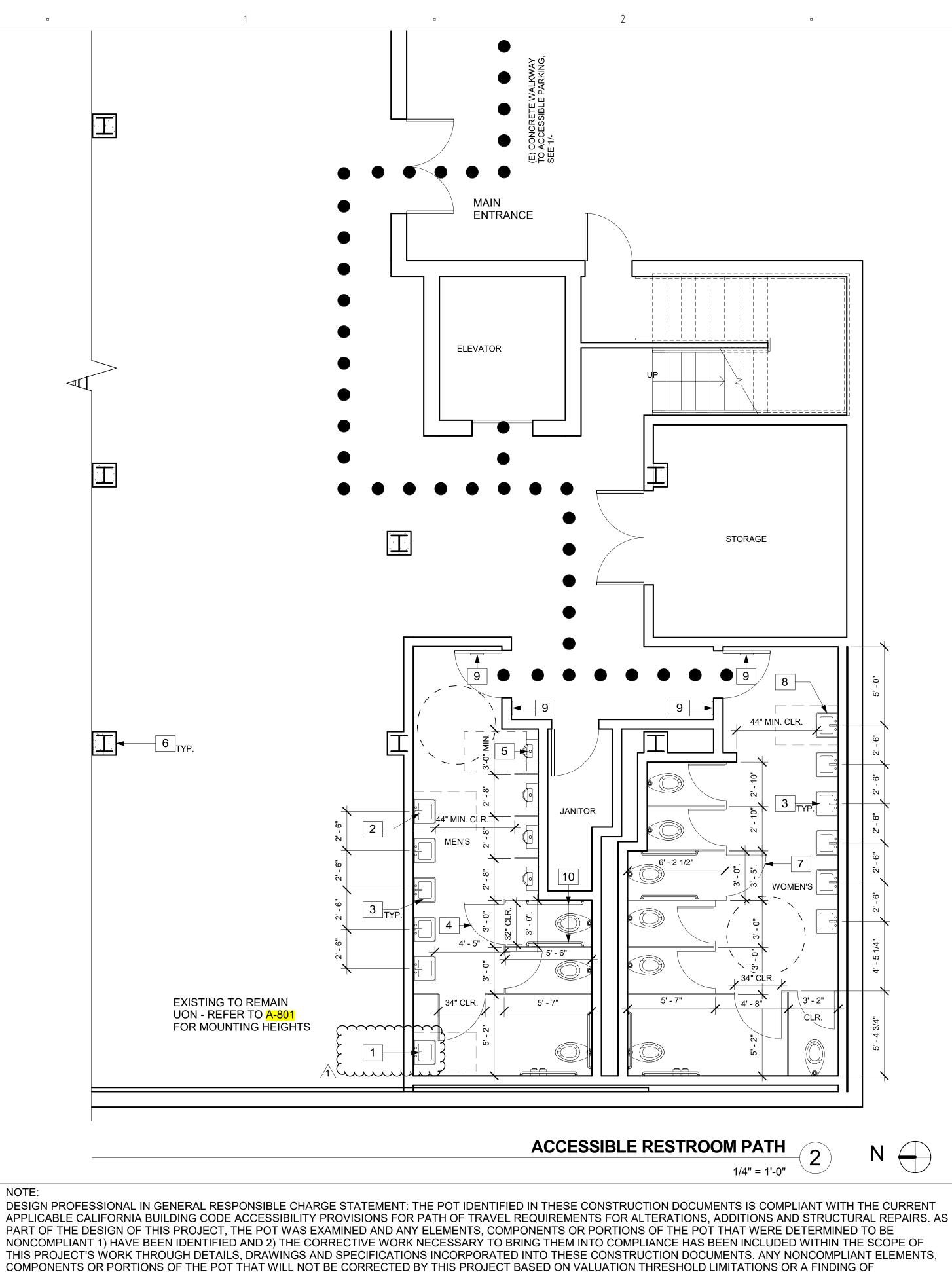
Prevailing Wage Rates. The Contractor and all Subcontractors under the Contractor shall pay all workers on all work performed pursuant to this Contract not less than the general prevailing rate of per diem wages and the general prevailing rate for holiday and overtime work as determined by the Director of the Department of Industrial Relations, State of California, for the type of work performed and the locality in which the work is to be performed within the boundaries of the District, pursuant to sections 1770 et seq. of the California Labor Code. Prevailing wage rates are also available on the Internet at: http://www.dir.ca.gov>.

Labor Compliance Monitoring. This Project is subject to labor compliance monitoring and enforcement by the Compliance Monitoring Unit of the Department of Industrial Relations pursuant to Labor Code sections 1771.55 and 1771.75 and subject to the requirements of section 16450 et seq. of Title 8 of the California Code of Regulations. Contractors and subcontractors must register as Public Works Contractors with the Department of Industrial Relations. The Contractor and all Subcontractors under the Contractor shall furnish certified payroll records directly to the Labor Commissioner weekly and within ten (10) days of any request by the District or the Labor Commissioner in accordance with section 16461 of the California Code of Regulations. The successful Bidder shall comply with all requirements of Division 2, Part 7, Chapter 1, of the Labor Code commencing with section 1771.5.

Bid Documents. One Drawing, Specification and Contract Document set will be furnished online or via electronic means. Should the contractor require a full set of printed drawings, Bidder shall pay \$100.00 per set needed.

Award of Contract. The District shall award the Contract, if it awards it at all, to the lowest responsive responsible bidder based on the base bid amount only.

Waiver of Irregularities. The Board reserves the right to reject all bids and/or waive any irregularity in any bid received. If the District awards the Contract, the security of unsuccessful Bidder(s) shall be returned within sixty (60) days from the time the award is made. Unless otherwise required by law, no Bidder may withdraw its bid for ninety (90) days after the date of the bid opening.



NOTE:

UNREASONABLE HARDSHIP ARE SO INDICATED IN THESE CONSTRUCTION DOCUMENTS. DURING CONSTRUCTION, IF POT ITEMS WITHIN THE SCOPE OF THE PROJECT REPRESENTED AS CODE COMPLIANT ARE FOUND TO BE NONCONFORMING BEYOND REASONABLE CONSTRUCTION TOLERANCES, THEY SHALL BE BROUGHT INTO COMPLIANCE WITH THE CBC AS A PART OF THIS PROJECT BY MEANS OF A CONSTRUCTION CHANGE DOCUMENT.

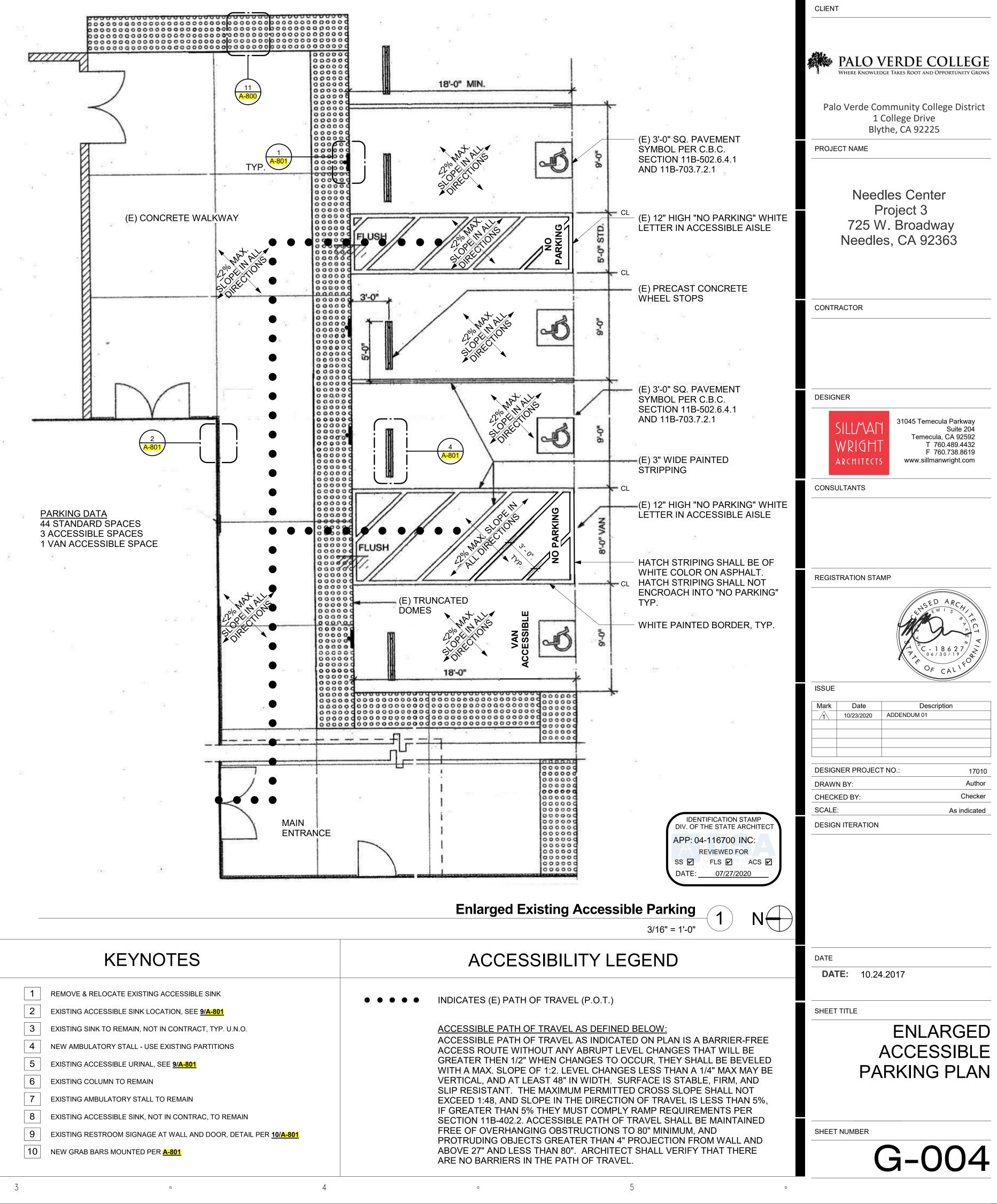
ACCESSIBLE PATH OF TRAVEL AS INDICATED ON PLAN IS A BARRIER-FREE ACCESS ROUTE WITHOUT ANY ABRUPT LEVEL CHANGES EXCEEDING 1/2" IF BEVELED AT 1:2 MAX SLOPE, OR VERTICAL LEVEL CHANGES NOT EXCEEDING 1/4"MAX, AND AT LEAST 48" IN WIDTH. SURFACE IS STABLE, FIRM, AND SLIP RESISTANT. CROSS SLOPE DOES NOT EXCEED 2.1% AND SLOPE IN THE DIRECTION OF TRAVEL IS LESS THAN 5%, UNLESS OTHERWISE INDICATED. ACCESSIBLE PATH OF TRAVEL SHALL BE MAINTAINED FREE OF OVERHANGING OBSTRUCTIONS TO 80" MINIMUM, AND PROTRUDING OBJECTS GREATER THAN 4" PROJECTION FROM WALL AND ABOVE 27" AND LESS THAN 80".

WALKS AND SIDEWALKS: ALL WALKS AND SIDEWALKS THAT ARE INDICATED AS PATH OF TRAVEL SHALL BE BARRIER-FREE ACCESS ROUTE WITHOUT ANY ABRUPT VERTICAL CHANGES EXCEEDING 1/4" (CBC 11B-403.3)

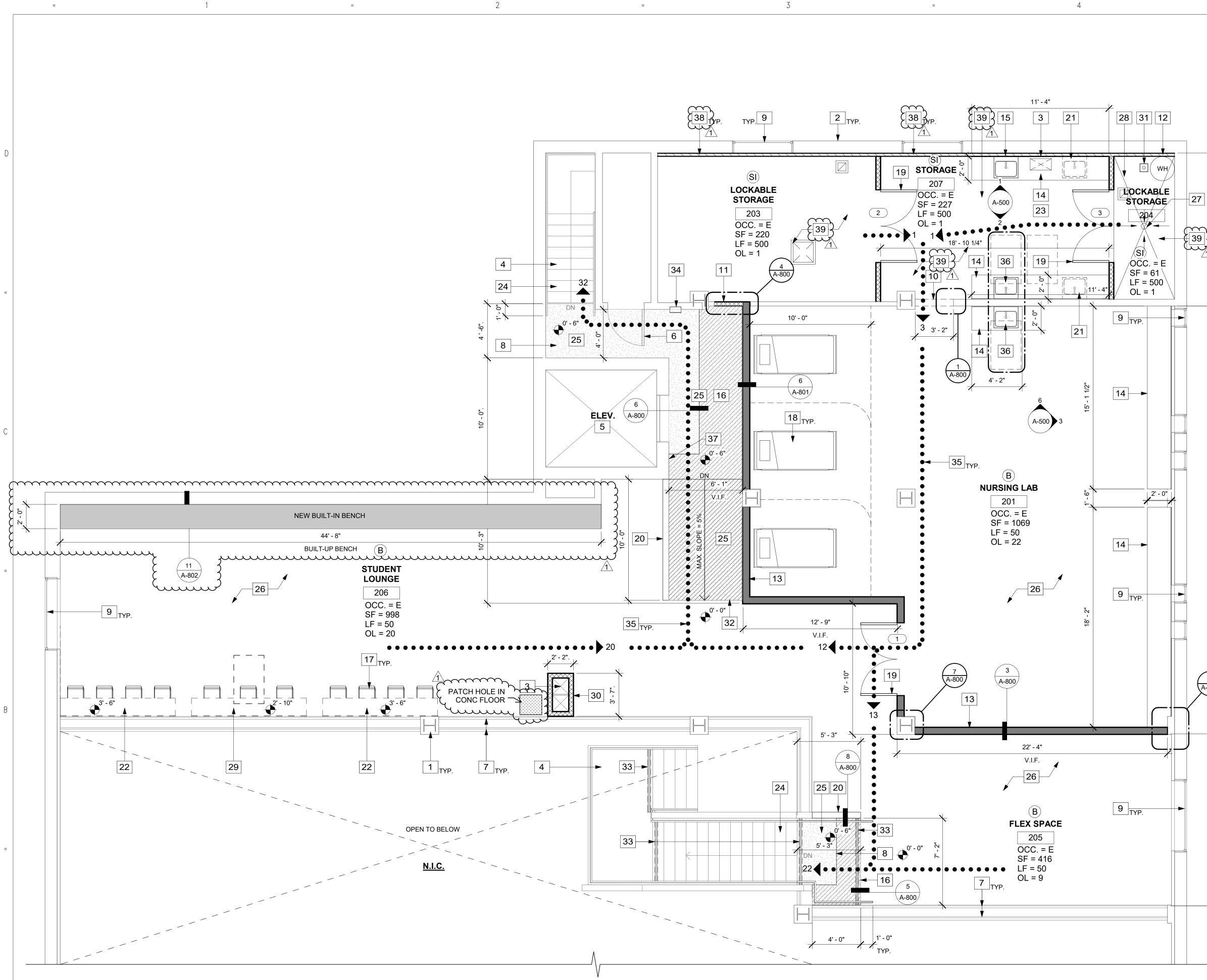
DRINKING FOUNTAINS: ALL DRINKING FOUNTAINS SHALL CONFORM TO CBC

GRATINGS: FOR GRATINGS LOCATED IN THE SURFACE OF ANY PEDESTRIAN WAY IN THE PATH OF TRAVEL, GRID/OPENING IN THE GRATINGS SHALL NOT ALLOW PASSAGE OF A SPHERE MORE THAN 1/2" DIAMETER. IF SUCH CONDITION OCCURS, PROVIDE MANUFACTURERS CUT SHEETS FOR REVIEW





| • | • | • | • | • | INE |
|---|---|---|---|---|-----|
| | | | | | |

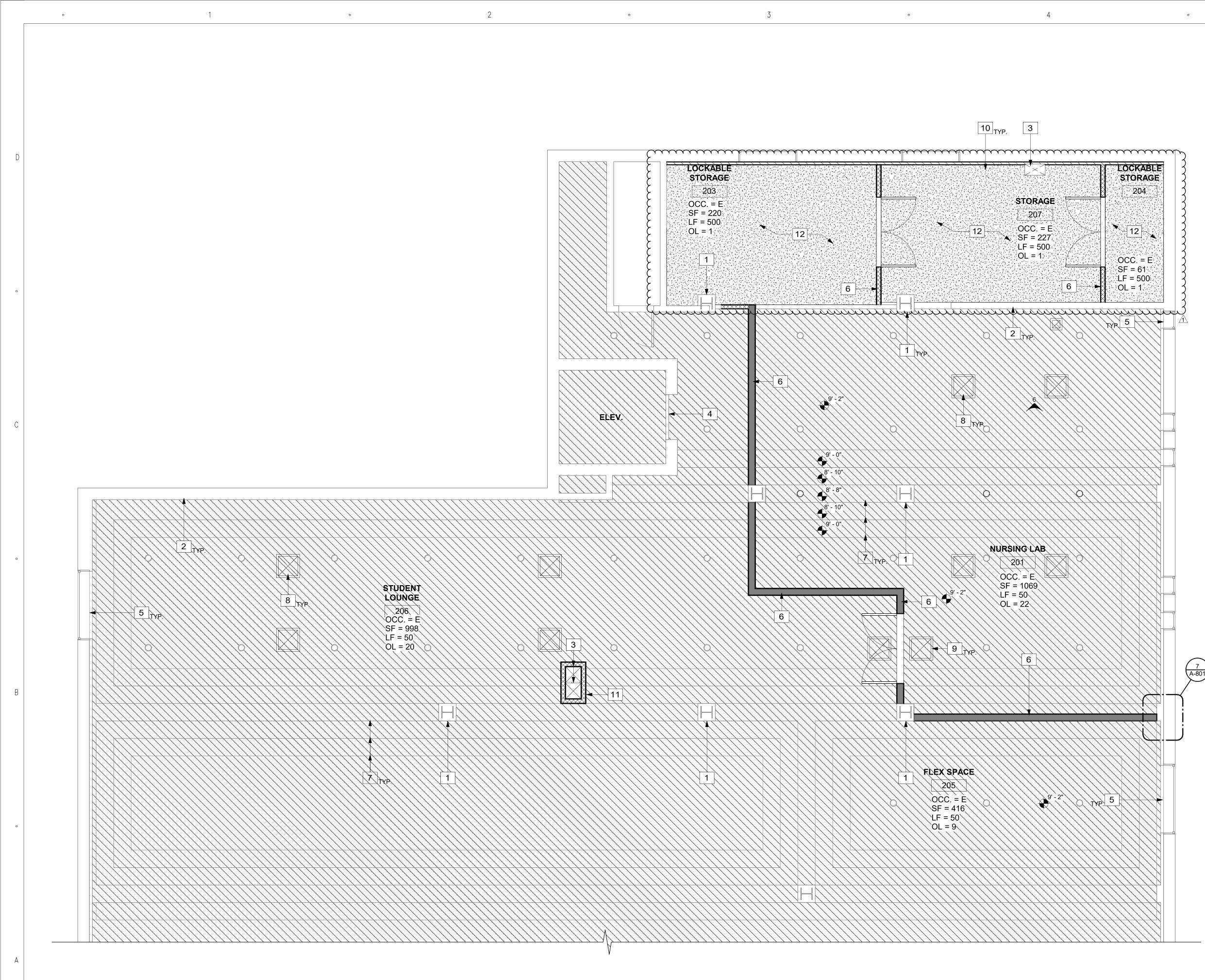


А

Mezz. Proposed Plan 1/4" = 1'-0"



| | | | | | 5 | | | |
|----------------|----------|---------|--------|----------|---|----------------|--------------------|---|
| | | | | | KEYNOTES | CLIEN | Г | |
| | | | | 1 | EXISTING COLUMN TO REMAIN | | | |
| | | | | 2 | EXISTING WALL TO REMAIN | and the second | DALON | /ERDE COLLEGE |
| | | | | 3 | EXISTING MECHANICAL DUCT TO REMAIN | States and | | DGE TAKES ROOT AND OPPORTUNITY GROWS |
| | | | | 4 | EXISTING STAIRS TO REMAIN | | | |
| | | | | 5 | EXISTING ELEVATOR TO REMAIN | Pal | | mmunity College District College Drive |
| | | | | 6 | EXISTING DOOR TO REMAIN | | | the, CA 92225 |
| | | | | 7 | EXISTING RAILING TO REMAIN | PROJE | ECT NAME | |
| | | | | 8 | EXISTING RAISED FLOOR TO REMAIN | | | |
| - | | | | 9 | | | Noor | lles Center |
| | - | | | 10 | | | | Project 3 |
| \mathcal{S} | - 7 3/4" | V.I.F. | | 11 | NEW WALL INFILL TO MATCH EXISTING WATER HEATER PER PLUMBING PLANS | | 725 V | V. Broadway |
| 5 | 12' | | | 13 | | | Needle | es, CA 92363 |
| <u>·</u> | | | | 14 | | | | |
| | | | | 15 | | | | |
| | | | + | 16 | NEW RAISED FLOOR TO MATCH EXISTING | CONTE | RACTOR | |
| | | | | 17 | FURNITURE BY OWNER, N.I.C. | | | |
| | | | | 18 | NURSING BED, N.I.C. | | | |
| | | | | 19 | NEW DOOR, PER SCHEDULE | | | |
| | | | | 20 | NEW LOW WALL TO MATCH ADJACENT | | | |
| | | | | 21 | FUTURE LOCATION FOR SINK, PER PLUMBING PLANS | DESIG | NER | |
| | | | | 22 | | | | 21045 Tomoquilo Dorkwov |
| | | | | 23 | APPLY 1 LAYER OF 5/8" GYP BD TO STORAGE SIDE OF EXISTING METAL STUD WALL | | SILLMAP | Temecula, CA 92592 |
| | | | | 24 | | | WRIGHT | T 760.489.4432 F 760.738.8619 |
| | | | | 25 | INSTALL NEW CARPET TO MATCH EXISTING CARPET, OBTAIN APPROVAL FROM ARCHITECT PRIOR TO INSTALLATION | | ARCHITECTS | www.sillmanwright.com |
| | | | | 26 ک | | CONSU | JLTANTS | |
| | | | | 27 | FLOOR AREA DRAIN PER PLUMBING PLANS | | | |
| | - 4 | | | 28 | | | | |
| | 35' | | | 29 | NEW FREE-STANDING ACCESSIBLE BAR COUNTERTOP BY OWNER, N.I.C. | | | |
| | | | | 30 | | | | |
| | | | | 31 | | REGIS | TRATION STA | MP |
| | | - | | 32 | | | | NASED ARCA |
| | | .6 1/2" | V.I.F. | 34 | | | | A A A A A A A A A A A A A A A A A A A |
| | | 49' - | > | 35 | | | | |
| | | | | 36 | | | | ² C - 18627 ⁷ ⁷ ⁷ ^{06/30/19} ⁰ ⁶ ^C ^C ¹ ⁷ |
| | | | | 37 | | | | OF CALL |
| $\overline{7}$ | ١ | | | | AND VISIBLE SIGNALS PER CBC SECTION 1009.8. SEE 10/A-803 | ISSUE | Dete | Description |
| -801 | 7 | | | 38 | REMOVE (E) PLASTER AND/OR GYP BOARD FROM EXTERIOR CONC WALL. PROVIDE NEW FURRED WALL PER STRUCTURAL SHEET S2.0 | Mark | Date 10/23/2020 | Description ADDENDUM 01 |
| | | | | 39 | BASE IN ROOMS 203, 204 & 207. COMMERCIAL TOFFING BT MAXAON | | | |
| | | | | (,,, | | | | |
| | | | | | | | NER PROJEC | |
| | | | | \sim | | DRAWI CHECK | N BY: KED BY: | Author |
| | | | | ζN | оте: 🥚 🕺 | SCALE | : | 1/4" = 1'-0" |
| | | | | Y C | ONTRACTOR TO PROVIDE DUST & POLLUTION | DESIG | N ITERATION | |
| | - 2 1/2" | | | ζ Α | CLUDE AT A MINIMUM PLASTIC SHEETING, AS WELL S ADDITIONAL MEANS & METHODS AS REQUIRED TO | | | |
| | 14' | | | | ONTAIN DUST AND POLLUTANTS WITHIN THE | | | |
| | | | | 6 | | | | |
| | | | | | | | | |
| | | | | | | | | |
| | | | | | | | | |
| | | | | | WALL LEGEND | | TE: 10.24 | .2017 |
| | | | | | EXISTING WALL | | iv.24 | |
| | | | | | XXXXXX NEW 3 5/8" METAL STUD WALL, SEE 3/A-800 | SHEET | TITLE | |
| | | | | | | P | ROP | SED FLOOR |
| | | | | | NEW 6" METAL STUD WALL, SEE 3/A-800 | | | PLAN |
| | | | | | NEW WOOD DECK | | | |
| | | | | | | | | |
| | | | | | NEW CARPET TO MATCH EXISTING CARPET, OBTAIN APPROVAL FROM ARCHITECT PRIOR TO INSTALLATION | | | |
|) | | | | | | CLIFFT | NUMBER | |
| | | | | | | | | |
| | | | | | | | | A-201 |
| | | | | | 5 | | - | - - |
| | | | | | - | | | |



1/4" = 1'-0"

| KEYNOTES | CLIENT |
|---|---|
| KEYNOTES existing column to remain existing wall to remain existing mechanical duct to remain existing elevator to remain existing window to remain existing dropped ceiling gyp bd to remain new supply diffusers per mechanical new supply diffusers per mechanical new vent exhaust per mechanical new suppled ceiling diffuser new suppled diffuser new suppled ceiling diffuser new suppled diffuser | CLIENT PALO VERDE COOLLEGE WHERE KNOWLEDGE TAKES ROOT AND OPPORTUNITY GROWS Palo Verde Community College District 1 College Drive Blythe, CA 92225 PROJECT NAME Needles Center Project 3 725 W. Broadway Needles, CA 92363 |
| | CONTRACTOR DESIGNER SILLYAIT SILLYAIT SILLYAIT SILLYAIT SILLYAIT SILLYAIT Silte 204 Temecula Parkway Suite 204 Temecula, CA 92592 T 760.489.4432 F 760.738.8619 www.sillmanwright.com |
| | REGISTRATION STAMP Image: SED_ARCHING ST |
| CEILING LEGEND Image: Distribution of the state s | CHECKED BY: Checker SCALE: 1/4" = 1'-0" DESIGN ITERATION DESIGN ITERATION DATE DATE: 10.24.2017 SHEET TITLE SHEET TITLE PROPOSED CEILLING PLAN |
| | A-203 |

